Kommunikationssysteme (KSy) - Block 6



# Secure Network Communication Part IV IP Security (IPsec)

# Dr. Andreas Steffen

©2000-2002 Zürcher Hochschule Winterthur

A. Steffen, 14.01.2002, KSy\_IPsec.ppt 1

## IPsec Transport Mode

- Authentication Header (AH)
- Encapsulated Security Payload (ESP)

# **IPsec Tunnel Mode**

- Virtual Private Networks (VPN)
- Internet tunnel
- Security Gateway (SG)
- Encapsulated Security Payload (ESP)

# Internet Key Exchange Protocol (IKE)

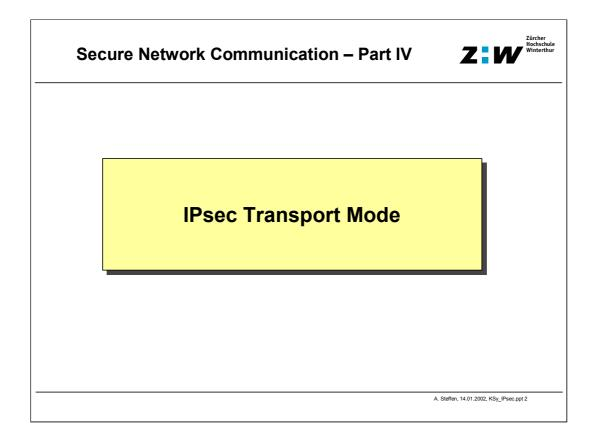
- Security Association (SA)
- Security Parameters Index (SPI)
- IKE phase 1 main mode
- Diffie-Hellman key-exchange algorithm
- Perfect Forward Secrecy

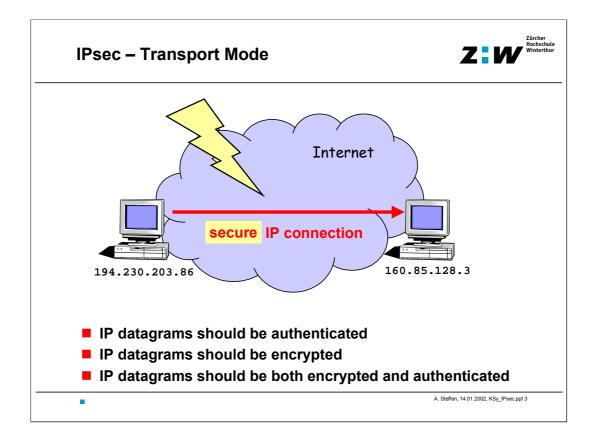
# **Relevant RFCs**

• RFC 2402, RFC 2406, RFC 2407, RFC 2408, RFC 2409, RFC 2412

# Low-Cost VPN Products based on IPsec

• Windows 2000/XP, SSH Sentinel, SafeNet/Soft-Remote, PGPnet, FreeS/WAN





## Authenticity of IP connections

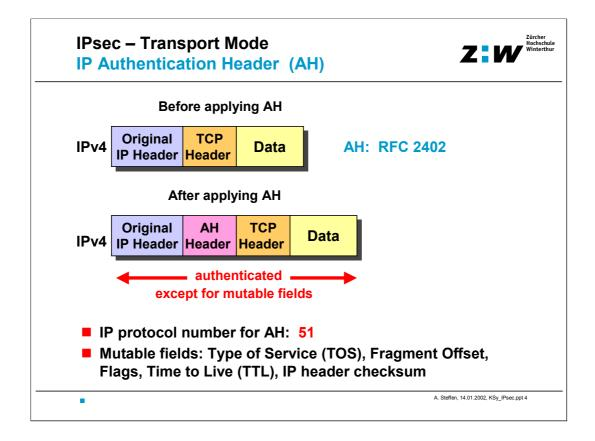
 In order to prevent IP spoofing and connection hijacking, as well as to secure the content of IP datagrams against any unauthorized modifications, all IP datagrams sent over the Internet should be authenticated.

## **Privacy of IP connections**

• In order to guarantee privacy, all IP datagrams sent over the Internet should be encrypted by employing strong cryptography.

## **Encryption and Authentication**

• It is desirable to have both encryption and authentication applied to IP datagrams.

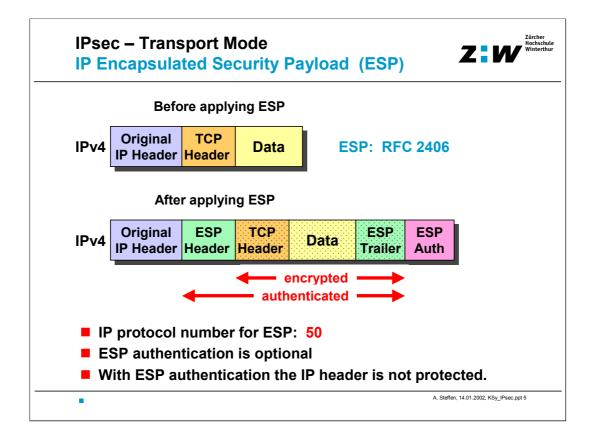


## **IP** Authentication Header (AH)

- The IPsec AH Protocol is specified in RFC 2402.
- AH protects both IP header and IP payload against modifications by computing a **keyed message authentication code** (**MAC**) over most octets of the IP datagram.
- Excluded from the cryptographic checksum are the following mutable header fields:
  - Type of Service (TOS)
  - Fragment Offset (always zero since AH is applied to non-fragmented packets, only)
  - Flags
  - Time to Live (TTL)
  - IP header checksum

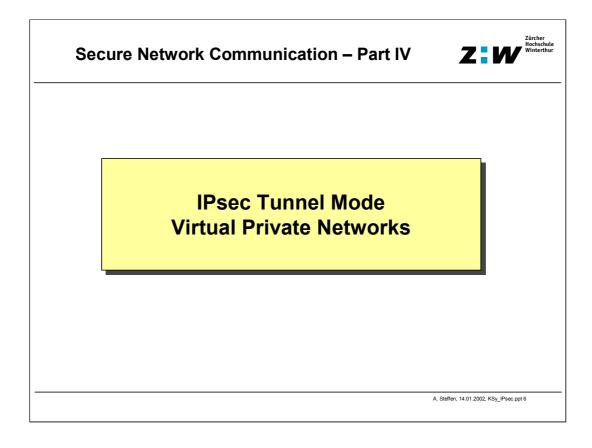
The above header fields could possibly get modified by intermediate routers **en-route** from source to destination.

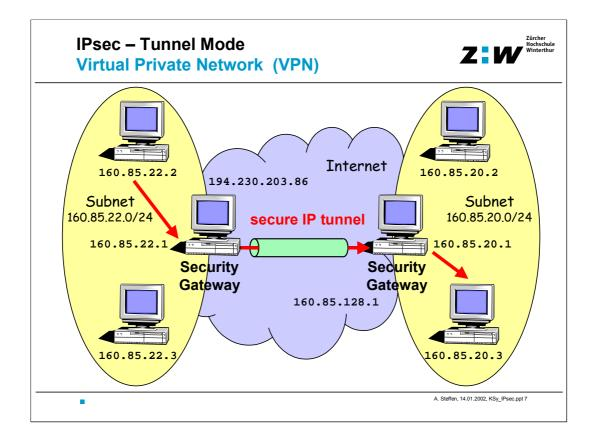
- The secured checksum is transmitted in the AH header, together with an arbitrary 32 bit Secure Parameters Index (SPI) uniquely identifying the Security Association and a 32 bit Sequence Number preventing replay attacks.
- The AH header has the structure of an IPv6 extension header but can also be carried over IPv4.
- Not only TCP and UDP but any transport layer protocol can be protected by AH. The **Protocol field** in the original IP header is set to the decimal value **51**, designating the AH protocol and the **Next Header field** in the AH header carries the original protocol number(e.g. 1 for ICMP, 6 for TCP, 17 for UDP), identifying the transport layer payload carried in the IP datagram.



## IP Encapsulated Security Payload (ESP)

- The IPsec ESP Protocol is specified in RFC 2406.
- ESP encrypts the transport payload of the IP datagram using a strong symmetric encryption algorithm (IDEA, 3DES, AES, etc.).
- An ESP trailer is appended prior to encryption in order to align the payload data to a 4-byte boundary required by the ESP packet format. It may also be used to adapt the plaintext size to the block size of the block cipher (e.g. 64 bits for 3DES).
- Since IP packets could get lost, the encrypted payload is usually preceded by an initialization vector (IV) that is used by the receiver to initialize the block cipher algorithm used for the decryption of each IP payload.
- The ESP header has the structure of an IPv6 extension header but can also be carried over IPv4. Similar to the AH header it contains a 32 bit Secure Parameters Index (SPI) and a 32 bit Sequence Number.
- Any transport layer protocol can be encapsulated by ESP. The Protocol field in the original IP header is set to the decimal value 50, designating the ESP protocol and the Next Header field in the ESP header carries the original protocol number identifying the transport layer protocol carried in the encrypted IP payload.
- Optionally the ESP payload can be authenticated by computing a keyed message digest over the body of the IP datagram and appending the MAC value as authentication data at the end of the encrypted payload. The IP header is not included in the checksum and therefore is not protected.
- In the case of an IPsec transport mode application where besides encryption also the protection of the IP header is required, the ESP and AH protocols can be cascaded by first encrypting the original IP payload using ESP and then authenticating both the original IP header and the ESP payload using AH.



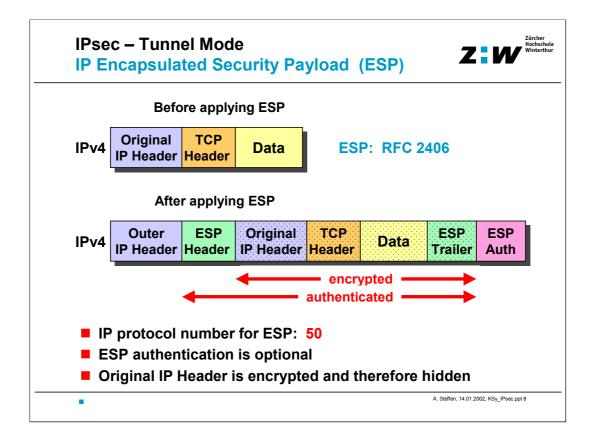


## **Virtual Private Networks**

- A Virtual Private Network (VPN) can be used by an enterprise to connect its subnets or individual hosts located at various sites over shared public or semi-public communication channels. Compared to dedicated leased lines a VPN solution can offer significant cost savings without incurring any compromises regarding security requirements.
- VPNs can be realised using the Layer 2 Tunneling Protocol (L2TP) defined by the IETF or the now obsolete Point-to-Point Tunneling Protocol (PPTP). Layer 2 tunnels are often transported over IP based networks using UDP as a transport medium but emulating a link layer dial-in line from source to destination.
- An elegant and increasingly popular VPN solution is based on layer 3 mechanisms using secure IP tunnels based on the IPsec protocol suite.

### **IPsec Tunnels**

- Two enterprise subnets can be securely connected with each other over the public Internet using an encrypted and authenticated IPsec tunnel. IP packets from a host on the local subnet to a host on the remote subnet are forwarded to the local Security Gateway (SG) which in turn tunnels the IP packets to the Security Gateway on the remote end of the IPsec tunnel where they are delivered to the destination host. The hosts belonging to the subnets are not aware of any security mechanisms. For them the Security Gateways have the function of simple routers.
- The encapsulation provided by the IPsec tunnels allows the use of private network addresses (e.g. 10.0.1.0/24 in one subnet and 10.0.2.0/24 in the second subnet) which are normally not routable over the Internet.

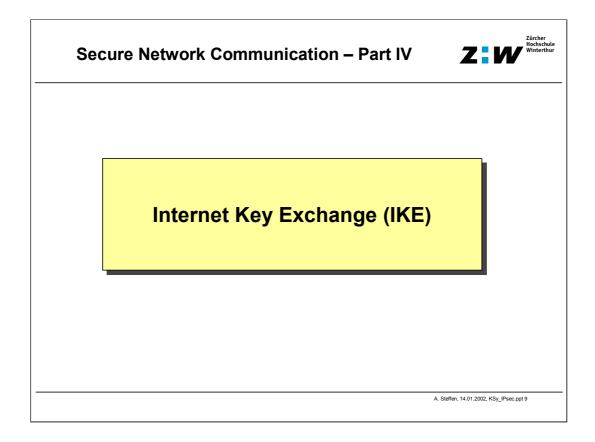


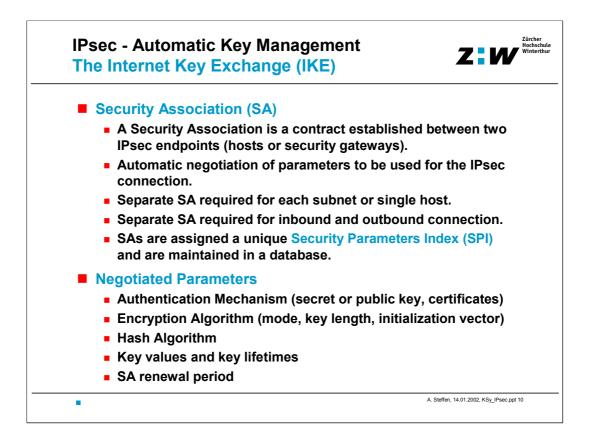
### **IPsec - Tunnel Mode**

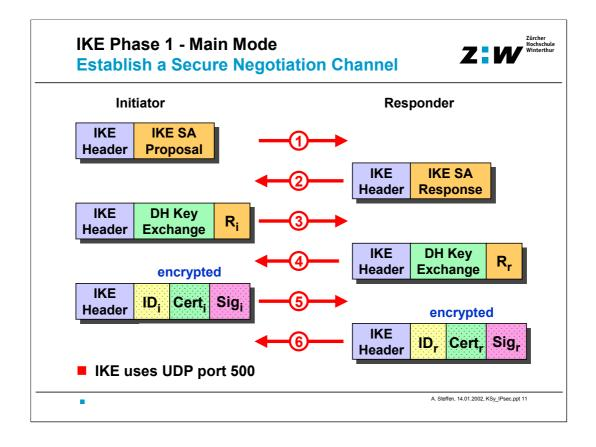
- IPsec tunnel mode usually uses ESP to encrypt and authenticate tunneled IP packets although AH alone or in combination with ESP is also possible.
- The original IP packet is encrypted using ESP. Encryption also covers the original IP header thereby effectively hiding the IP source and destination addresses of the hosts forming the endpoints of the IP connection.
- The ESP header has the same function as in IPsec transport mode by carrying a Security Parameters Index (SPI) uniquely identifying the Security Association and offering replay protection by incrementing a sequence counter.
- Usually the ESP payload is also authenticated by appending an optional authentication data field which consists of a keyed message authentication code computed over the encrypted ESP payload plus the ESP header.
- The encrypted and authenticated ESP payload is transported in an IP datagram possessing an outer IP header which carries the IP addresses of two security gateways. The **Protocol field** of the outer IP header is set to the decimal value **51** designating the ESP protocol.

### Information Hiding

 Since the IP addresses of any two hosts located in the geographically separated subnets are hidden by the encrypted encapsulation, an attacker eavesdropping on the Internet tunnel cannot gain any information about the internal structure of the subnetworks. Detailed traffic analysis based on host and port addresses which can be applied to IPsec transport mode connections fails in the presence of an IPsec tunnel where only the two security gateways and the IPsec traffic exchanged between them are visible.







### Internet Key Exchange - Phase 1 - Main Mode

- IKE Main Mode consists of six messages that must be exchanged between the initiator and the responder in order to establisch an IKE Security Association or IKE SA. The Internet Key Exchange protocol uses the well-known UDP port 500.
- Msg #1: The initiator sends an IKE SA Proposal listing all supported authentication methods, Diffie-Hellman groups, a choice of encryption and hash algorithms and the desired SA lifetime.
- Msg #2: The responder answers with an IKE SA Response indicating the preferred authentication method, Diffie-Hellman group, encryption and hash algorithm and acceptable SA lifetime.
- If the two parties were able to successfully negotiate a common set of methods the protocol is continued by establishing an encrypted communication channel using the Diffie-Hellman Key-Exchange algorithm (see next slide).
- Msg #3: The initiator sends his part of the Diffie-Hellman secret plus a random value.
- Msg #4: The responder does the same by sending his part of the Diffie-Hellman secret plus a random value.
- The Diffie-Hellman Key-Exchange can now be completed by both parties forming the common shared secret. This shared secret is used to generate a symmetric session key with which the remaining messages of the IKE protocol are going to be encrypted.
- Msg #5: The initiator sends his identity optionally followed by a certificate linking the identity to a public key. This is followed by a hash over all message fields signed by a preshared secret or a private RSA key.
- Msg #6: The same as Msg #5 but formed and sent by the responder.
- If the identity of both peers is successfully authenticated then an IKE SA has been established.

